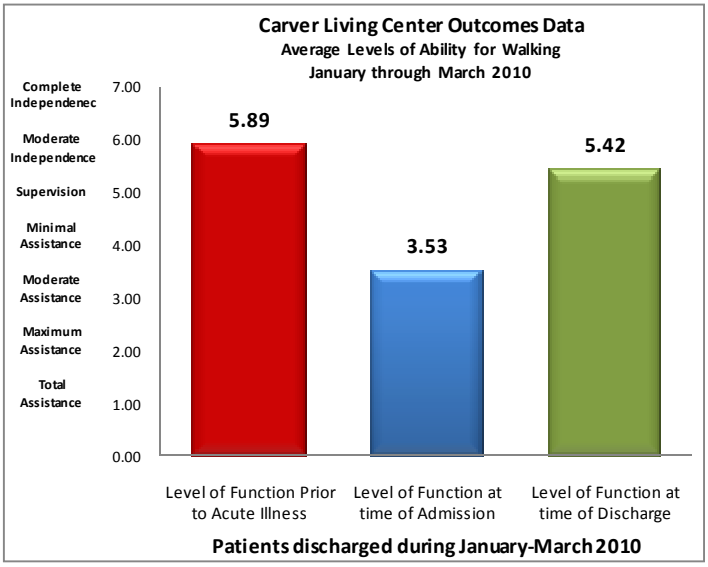
Carver Living Center Outcomes Data
Average Levels of Ability for Walking
January through March 2010
Complete Independenec
Moderate Independence
Supervision
Minimal Assistance
Moderate Assistance
Maximum Assistance
Total Assistance
7.00
6.00
5.00
4.00
3.00
2.00
1.00
0.00
5.89
3.53
5.42
Level of Function Prior to Acute Illness
Level of Function at time of Admission
Level of Function at time of Discharge
Patients discharged during January-March 2010

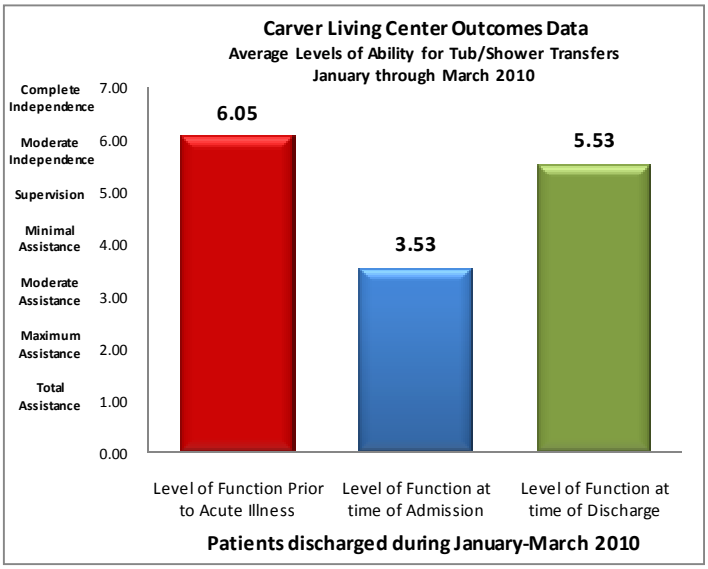
Carver Living Center Outcomes Data
Average Levels of Ability for Tub/Shower Transfers
January through March 2010
Complete Independence
Moderate Independence
Supervision
Minimal Assistance
Moderate Assistance
Maximum Assistance
Total Assistance
7.00
6.00
5.00
4.00
3.00
2.00
1.00
0.00
6.05
3.53
5.53
Level of Function Prior to Acute Illness
Level of Function at time of Admission
Level of Function at time of Discharge
Patients discharged during January-March 2010

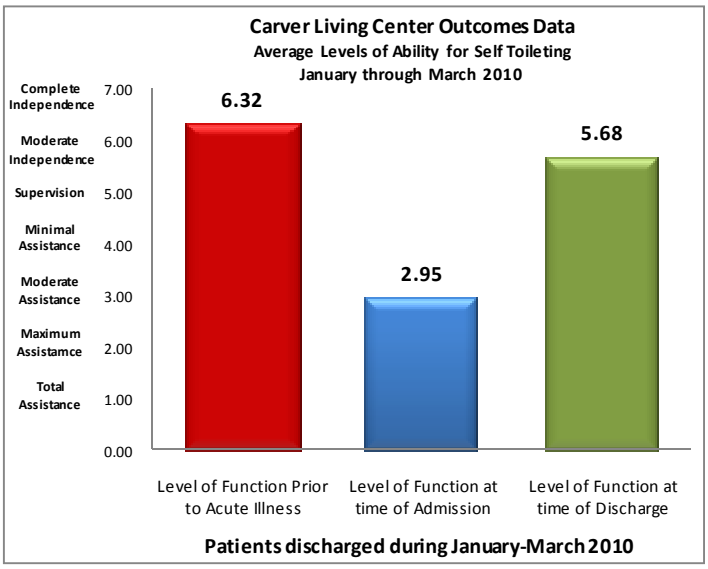
Carver Living Center Outcomes Data
Average Levels of Ability for Self Toileting
January through March 2010
Complete Independence
Moderate Independence
Supervision
Minimal Assistance
Moderate Assistance
Maximum Assistamce
Total Assistance
7.00
6.00
5.00
4.00
3.00
2.00
1.00
0.00
6.32
2.95
5.68
Level of Function Prior to Acute Illness
Level of Function at time of Admission
Level of Function at time of Discharge
Patients discharged during January-March 2010

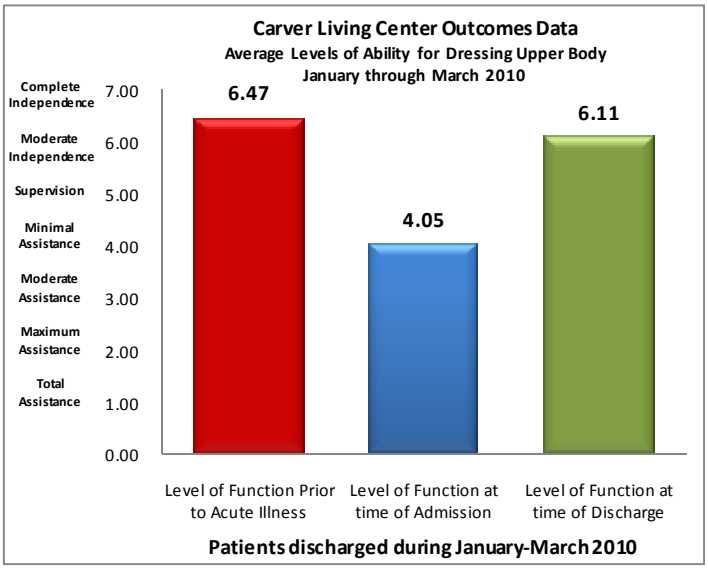
Carver Living Center Outcomes Data
Average Levels of Ability for Dressing Upper Body
January through March 2010
Complete Independence
Moderate Independence
Supervision
Minimal Assistance
Moderate Assistance
Maximum Assistance
Total Assistance
7.00
6.00
5.00
4.00
3.00
2.00
1.00
0.00
6.47
4.05
6.11
Level of Function Prior to Acute Illness
Level of Function at time of Admission
Level of Function at time of Discharge
Patients discharged during January-March 2010

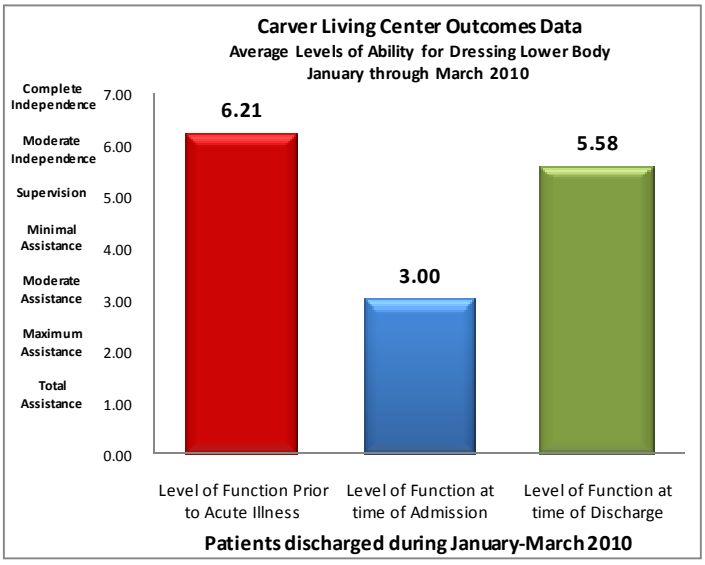
Carver Living Center Outcomes Data
Average Levels of Ability for Dressing Lower Body
January through March 2010
Complete Independence
Moderate Independence
Supervision
Minimal Assistance
Moderate Assistance
Maximum Assistance
Total Assistance
7.00
6.00
5.00
4.00
3.00
2.00
1.00
0.00
6.21
3.00
5.58
Level of Function Prior to Acute Illness
Level of Function at time of Admission
Level of Function at time of Discharge
Patients discharged during January-March 2010